Management Information System



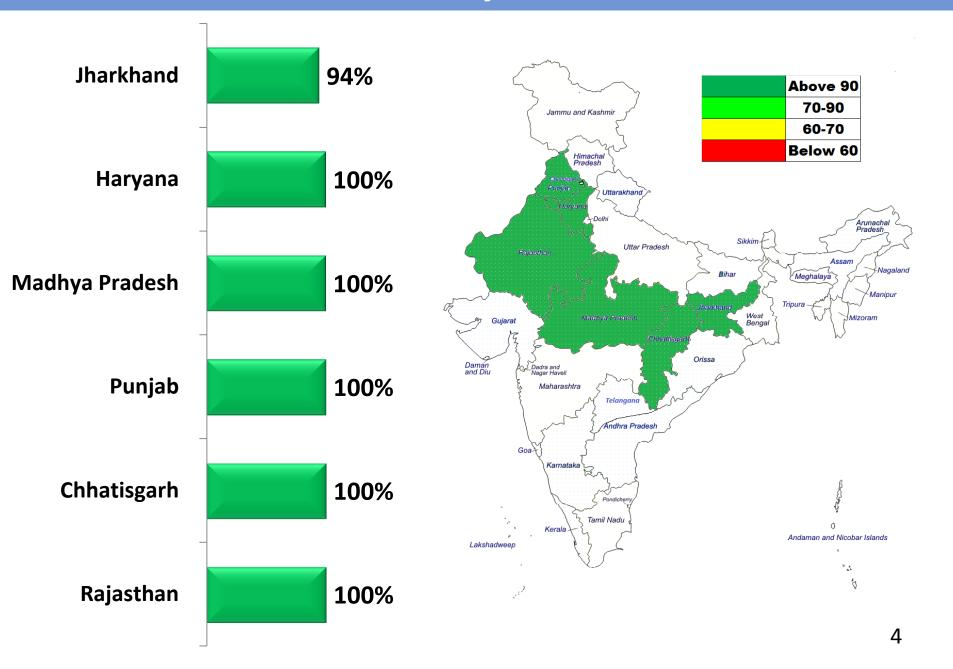
Achievements

- ✓ Annual data entered for 97% schools in FY 2015-16
- ✓ Monthly data (avg.) entered for 87% schools in FY 2015-16
- ✓ Availability of database containing valuable micro and macro level data for Financial Year 2012-13 to 2015-16.
- ✓ Availability of offline data entry module for blocks/districts with poor internet connectivity
- ✓ Auto generation of Annual Work Plan & Budget reports
- ✓ Access of crucial reports to users at Centre, State, District and Block for timely intervention

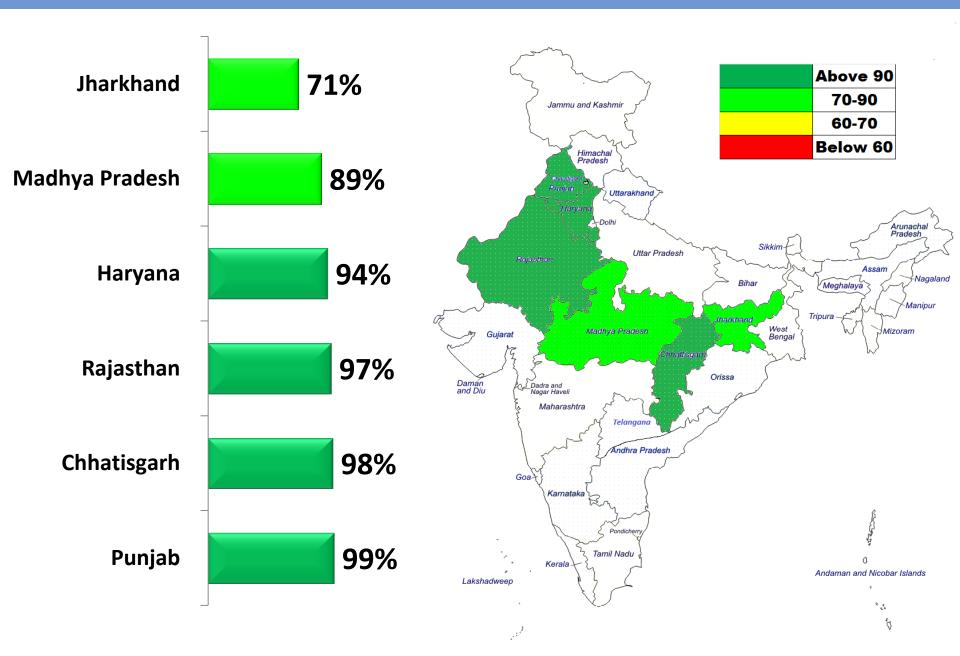
Areas of concern

- Timely entry of data into portal
- Quality of data entry into portal need to be closely monitored
- Need for utilization of MIS data for monitoring and planning purposes
- Submission of Annual Work Plan & Budget through MIS

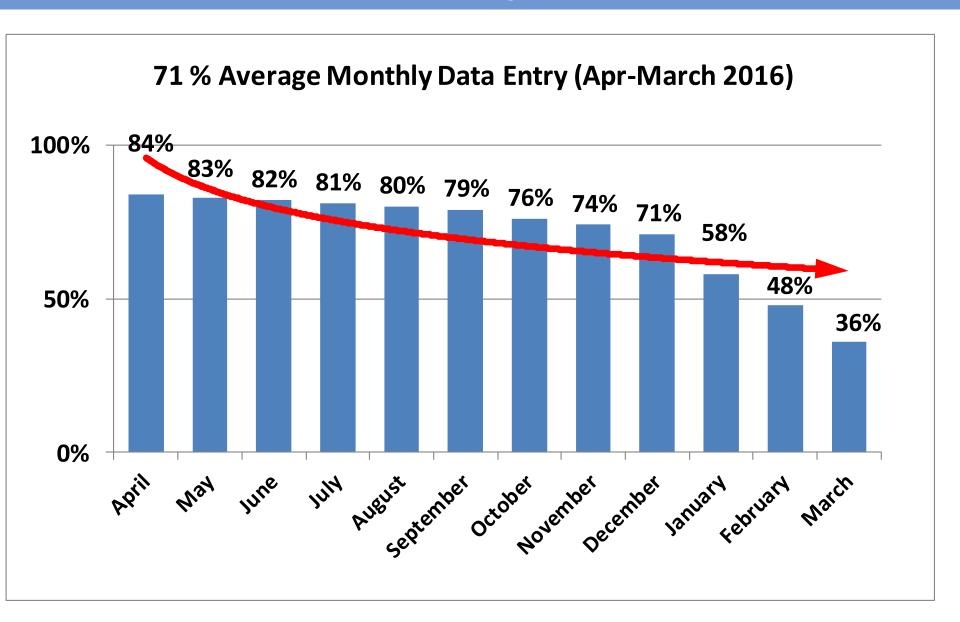
Annual Data Entry Status: 2015-16



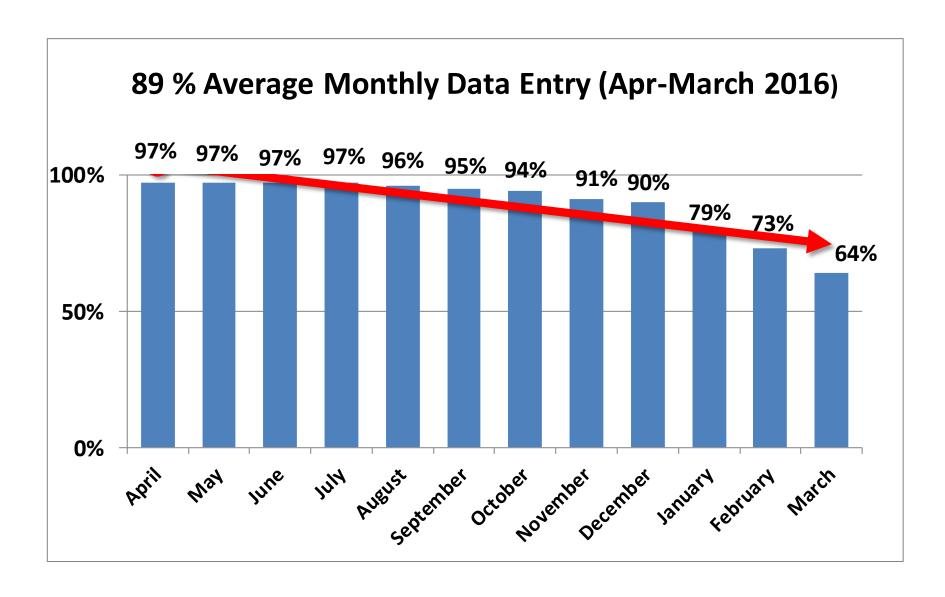
Monthly Data Entry Status: 2015-16



Month-wise Data Entry Status: Jharkhand



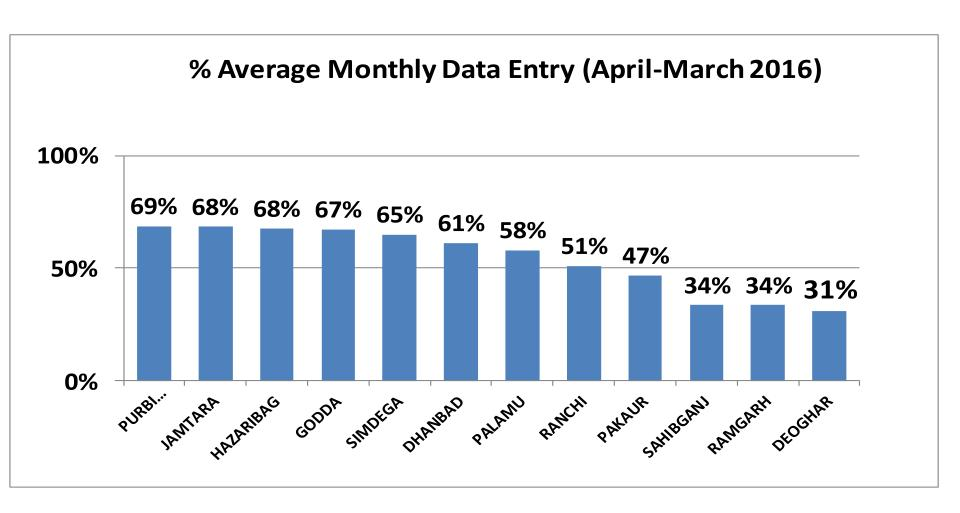
Month-wise Data Entry Status: Madhya Pradesh



Analysis of Data..

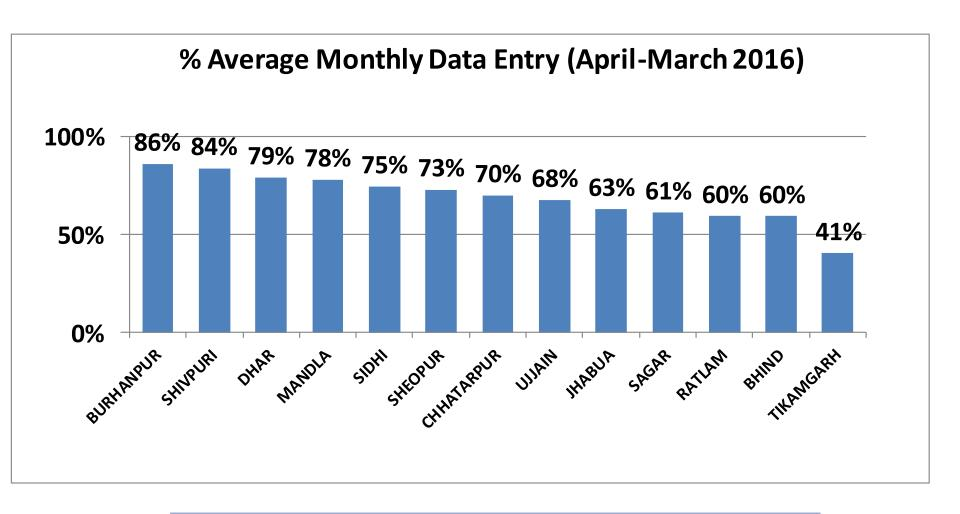


District-wise Data Entry Status: Jharkhand



Districts with average data entry <=71% (State Avg.)

District-wise Data Entry Status: Madhya Pradesh



Districts with average data entry <=89% (State Avg.)

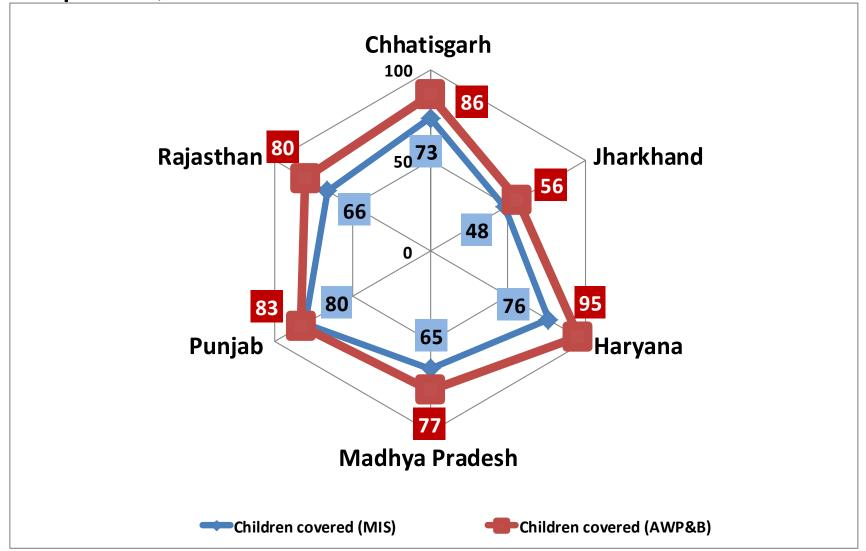
Comparison of Data: AWP&B v/s MIS (2015-16)



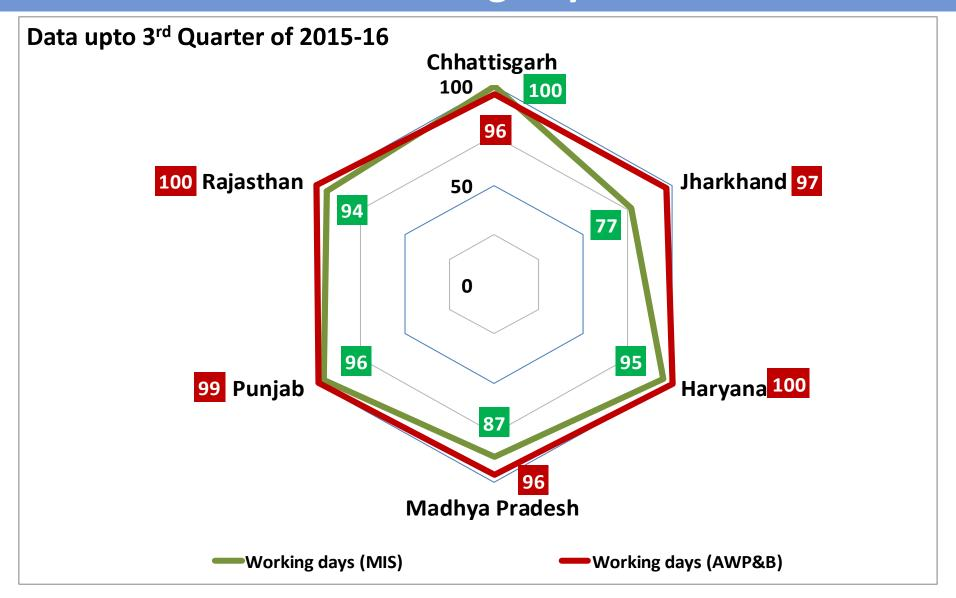
Data upto 3rd Quarter of 2015-16

Coverage of Children

Data upto 3rd Quarter of 2015-16

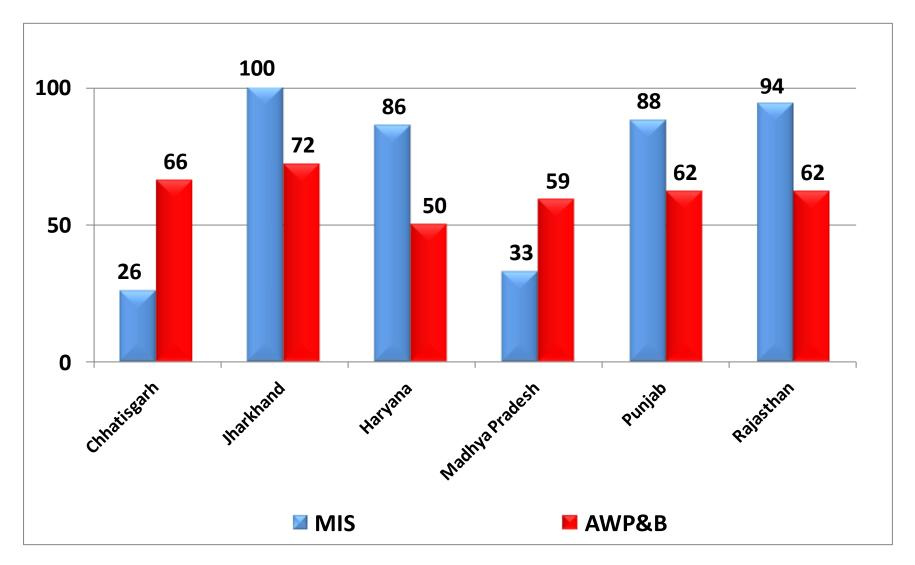


Working Days



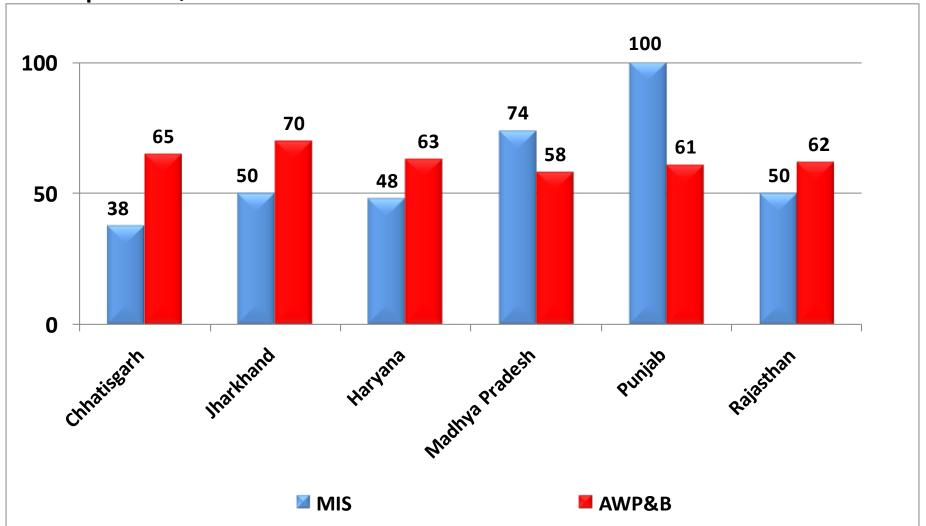
Mismatch in data on utilization of Food Grains

Data upto 3rd Quarter of 2015-16



Mismatch in data on utilization of Cooking Cost





Salient features of proposed Automated Monitoring System

| Project to be roll out the in decentralized manner i.e. through States/UTs. |
|----------------------------------------------------------------------------------------------------------------------------------------------------|
| States/UTs are required to set up their own system or through a State/UT agency or select of agency or service provider for setting up the system. |
| Relevant documents like DPR/RFP/contract documents of Uttar Pradesh and Bihar have been shared with States/UTs for guidance. |
| States/UTs will be required to push the data on certain parameters to the Central server maintained by NIC. (XML format already shared) |
| Central portal for analysis and display of data will be developed and managed by NIC. |
| The payment to the service provider is to be made on the basis of unit rate per successful transaction. |
| The expenditure on the project may be met from the MME funds allocated to the States/UTs. |

Timelines

| S.No. | Activities / Deliverables | Timeline |
|-------|-------------------------------------------------------|------------------------------|
| 1 | Circulation of | 9 th March, 2016 |
| | a) DPR/RFP/Contract document of U.P. and Bihar to | |
| | all States / UTs. | |
| | b) Model template RFP prepared in consultation with | |
| | NIC to all States / UTs. | |
| 2 | Prototype of the proposed national portal | 9 th March, 2016 |
| 3 | Development of API and central application with | 20th March, 2016 |
| | dashboard | |
| 4 | Launch of the Central application | 31st March, 2016 |
| 5 | Collection and validation of mobile number of HMs and | 31st March, 2016 |
| | nodal teachers by State/UT | |
| 6 | Finalization of Central data storage facility | 20 th April, 2016 |
| | | |

Timelines

| 16 |
|-----|
| 16 |
| 16 |
| 16 |
| |
| |
| |
| 16 |
| |
| |
| 16 |
| |
| 16 |
| |
| 16 |
| ly) |
| |
| 4.0 |
| |

Current Status

| | | Collection of Mobile numbers | | |
|----------------|---------------------------|------------------------------|-----------------------------------------------------------------------|-----------------------------------------------------------------------|
| State / UT | Submission of master data | Total number of schools | Total number of schools for which mobile number of teachers collected | Total number of schools for which mobile number of teachers validated |
| Chhattisgarh | No | | | |
| Haryana | No | 14746 | 38% | 38% |
| Jharkhand | Yes | 41000 | 86% | 56% |
| Madhya Pradesh | No | | | |
| Punjab | Yes | 19788 | 100% | 100% |
| Rajasthan | Yes | 71344 | 97% | |

THANK YOU!!